

# **Cambridge International AS & A Level**

## ECONOMICS

Paper 3 Multiple Choice

9708/32 May/June 2020 1 hour 15 minutes

You must answer on the multiple choice answer sheet.

You will need: Multiple choice answer sheet Soft clean eraser Soft pencil (type B or HB is recommended)

### INSTRUCTIONS

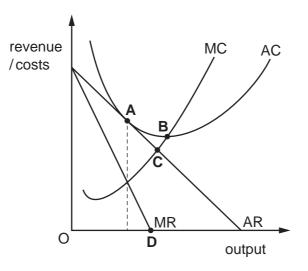
- There are thirty questions on this paper. Answer all questions.
- For each question there are four possible answers **A**, **B**, **C** and **D**. Choose the **one** you consider correct and record your choice in soft pencil on the multiple choice answer sheet.
- Follow the instructions on the multiple choice answer sheet.
- Write in soft pencil.
- Write your name, centre number and candidate number on the multiple choice answer sheet in the spaces provided unless this has been done for you.
- Do **not** use correction fluid.
- Do **not** write on any bar codes.
- You may use a calculator.

#### INFORMATION

- The total mark for this paper is 30.
- Each correct answer will score one mark. A mark will not be deducted for a wrong answer.
- Any rough working should be done on this question paper.

- 1 What is an example of a negative externality?
  - A Lower profit due to increased competition from new firms entering the market.
  - **B** Reduced government funding for a museum.
  - **C** The increase in noise levels from aircraft due to the expansion of a large city airport.
  - **D** The increase in production costs due to an increase in the cost of importing raw materials.
- 2 The diagram shows a firm operating in monopolistic competition.

At which point is the firm allocatively efficient?



**3** The amount of training undertaken in a mixed economy is not socially optimal.

What could explain this?

- A Experienced educators are a scarce resource.
- **B** In a mixed economy training is a public good.
- **C** The individual's benefit from training is less than the benefit to society.
- **D** Training is a large variable cost for firms.
- 4 Four bus companies control more than two-thirds of the market in a country.

Critics claim that these companies fix prices on some routes to maximise revenue whilst lowering prices on other routes to stop smaller competitors entering the market.

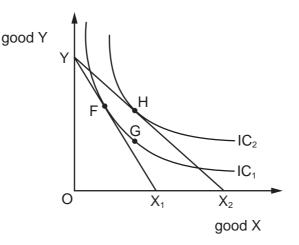
Which anti-competitive practices are these companies accused of?

- A collusion and limit pricing
- **B** collusion and price leadership
- **C** limit pricing and price discrimination
- **D** price leadership and x-inefficiency

5 On a diagram the slope of a consumer's budget line becomes steeper.

What can definitely be concluded from this?

- A The consumer's income has fallen.
- **B** The consumer's income has risen.
- **C** The price has decreased for the product on the horizontal axis.
- **D** The price has increased for the product on the horizontal axis.
- 6 The diagram shows two indifference curves and two budget lines for goods X and Y.



The consumer's initial position is at point F. The consumer's preferred final position becomes point H.

What does the movement from F to G represent?

- A the income effect of a price fall for X
- B the price effect of a price change for X
- **C** the substitution effect of a price fall for X
- **D** the substitution effect of a price rise for X

7 The table shows the total costs at different levels of output for a firm producing chairs.

output (chairs)	total cost (\$)
0	50
1	60
2	64
3	77
4	94
5	114

What is the average variable cost when output is 4 chairs?

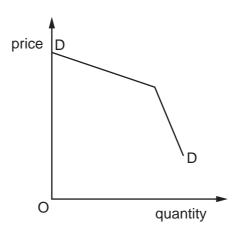
Α	\$11	В	\$17	С	\$44	D	\$23.50
---	------	---	------	---	------	---	---------

- 8 At which level of output will a firm achieve the aim of sales maximisation?
  - **A** where AC = AR
  - **B** where AC = MC
  - **C** where MC = AR
  - **D** where MR = zero
- **9** In market economies firms can operate under monopolistic competition.

Which feature is not typical of this type of market?

- A non-price competition through advertising
- B price leadership with few large firms
- **C** promotion of differentiated products
- **D** unrestricted entry results in long-run normal profit
- 10 When will the 'principal-agent' problem occur?
  - A when managers are not allowed to become shareholders
  - **B** when members of a cartel collude to gain higher profit
  - C when one firm dominates the market
  - **D** when owners have different objectives to managers

**11** Which feature of oligopoly is being assumed when the demand curve for an individual firm is as shown?



- **A** price discrimination
- B price leadership by the dominant firm
- **C** interdependence between firms
- **D** collusion between firms
- **12** The table provides data on the number and value of mergers in Europe and North America between 2014 and 2017.

Voor	Eur	оре	North America		
year	number	value (euro)	number	value (US dollar)	
2014	17 000	980 billion	14000	2289 billion	
2015	15500	1161 billion	14500	2533 billion	
2016	18100	1003 billion	15100	1858 billion	
2017	18000	980 billion	18500	1822 billion	

What can be deduced from the table?

- A The average value of a merger in Europe was higher in 2017 than 2014.
- **B** The difference in the number of mergers in Europe and North America was the same in 2014 and 2016.
- **C** The value of mergers each year in US dollars was always lower in Europe.
- **D** The number of mergers each year was always higher in Europe.

**13** Charities distribute plastic bags to households that householders can fill with clothes they no longer want. The charities then collect them and sell the clothes to raise funds. Only one charity leaves a note thanking the householder for the donation.

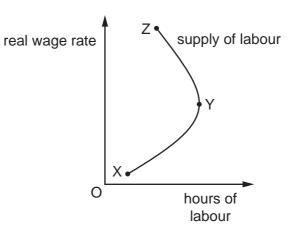
What best describes this charity's approach?

- **A** game theory
- **B** monopoly behaviour
- **C** non-price competition
- **D** nudge theory
- 14 What could prevent a market failure?
  - A barriers to entry
  - **B** building regulations
  - C growth of firms
  - D persuasive advertising
- 15 When will a society have achieved an equitable distribution of income?
  - A when all individuals have equal job opportunities
  - **B** when all workers are paid the same wages
  - **C** when the incomes within the society are equally distributed
  - D when the society believes that the distribution of income is fair
- **16** 'The addition to revenue which results from employing one additional unit of a factor of production, while the quantities of all other factors of production remain constant'.

What does this define?

- A marginal factor cost
- **B** marginal revenue
- **C** marginal revenue product
- D the law of diminishing returns

17 The alternative to work is to have leisure time. The diagram shows a worker's decision of how many hours of labour to supply.



What happens between Y and Z?

- A Extra leisure is preferred to work.
- **B** Extra work is preferred to leisure.
- **C** The job now requires more specific skills.
- **D** The price elasticity of supply for the final product has become more inelastic.
- **18** By moving from rural areas to large urban areas to work, how might economic migrants create benefits in both areas in developing countries?

	rural areas	urban areas		
Α	by improving land ownership systems	by becoming better educated		
в	by receiving financial help from urban workers	by providing necessary labour		
С	by reducing population pressure on resources	by living in informal settlements		
D	by solving unemployment problems	by obtaining loans from moneylenders		

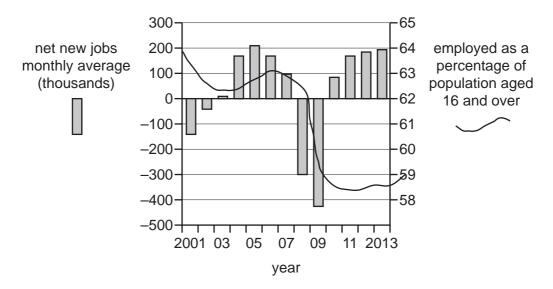
- **19** Which change is most likely to increase both economic growth and economic development in the long run?
  - **A** a decrease in the saving ratio
  - B an increase in investment in human capital
  - **C** the depletion of non-renewable resources
  - **D** the greater use of compulsory overtime working of labour

**20** The table gives population data from the United Nations.

	low-income countries	lower-middle- income countries	upper-middle- income countries	high-income countries
rate of population change (% per year)	2.7	1.5	0.8	0.5
life expectancy (years)	61	67	74	80
death rate (per 1000 population)	000 9 8 7		7	8
under-5 mortality (per 1000 live births)	90	59	18	6

As countries move from low income to high income, which indicator shows a value that does **not** represent the expected trend?

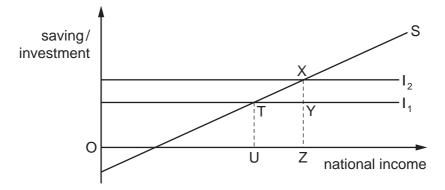
- A the rate of population change in upper-middle-income countries
- **B** the life expectancy in high-income countries
- C the death rate in high-income countries
- **D** the under-5 mortality in upper-middle-income countries
- **21** The diagram shows selected US labour statistics from 2001 to 2013.



What can be concluded from the diagram?

- A Between 2004 and 2005, when the number of net new jobs was rising, the percentage employed increased.
- **B** Employed as a percentage of the population aged 16 and over declined continuously.
- **C** The natural rate of unemployment was achieved only in 2008.
- **D** The number of employed workers rose in all except four years.

- 22 What indicates that a developing country is becoming less dependent on foreign aid?
  - A It gains foreign currency by exporting a range of raw materials, and uses this to import machinery from developed economies.
  - **B** It has to change its economic structure in order to qualify for a bailout loan from the World Bank.
  - **C** Its balance of payments goes into deficit when it has to start paying interest on loans taken out with foreign banks.
  - **D** Its local firms go out of business after a foreign multinational sets up in the country.
- 23 How must GDP at market prices (producer prices) be adjusted to find GDP at factor cost?
  - A by adding exports and deducting imports
  - B by adding net property income and deducting transfer payments
  - C by adding profits and deducting income taxes
  - D by adding subsidies and deducting indirect taxes
- 24 The diagram shows the equilibrium levels of national income in a closed economy with no government, at two levels of investment,  $I_1$  and  $I_2$ .



Which ratio gives the value of the multiplier?



25 An upward shift of the curve relating consumption to national income could be caused by

- A a reduction in taxation.
- B an increase in investment.
- **C** an increase in national income.
- D an increase in savings.

26 Which combination of changes is most likely to result in an increase in the demand for money?

	income level	price level	interest rate
Α	fall	fall	rise
В	fall	rise	fall
С	rise	fall	rise
D	rise	rise	fall

**27** In 1936 Keynes explained how economic policy can be used to increase aggregate demand and prevent an economic depression.

Which policy supports Keynes' theory?

- A Central banks should raise interest rates and decrease liquidity.
- **B** Governments should increase expenditure and decrease taxation.
- **C** Governments should encourage consumer savings rather than expenditure.
- **D** Trading policy should prevent the free movement of capital.
- **28** A central bank increases the money supply in an attempt to stimulate investment and growth when the economy is in recession.

When might this policy be ineffective?

- **A** if the economy is in the liquidity trap
- **B** if the economy is in the poverty trap
- **C** if the Marshall-Lerner condition does not hold
- **D** if the value of the multiplier is very low
- 29 Which statement describes what the Phillips curve shows?
  - **A** An inverse relationship exists between inflation and unemployment.
  - **B** As employment increases the balance of payments deteriorates.
  - **C** Economic growth and employment have a positive relationship.
  - **D** It is possible to achieve low inflation and high economic growth at the same time.

**30** To stimulate economic growth the government increases the size of its budget deficit and funds this by increasing the money supply.

What is most likely to reduce the effectiveness of these measures in achieving their aim?

- **A** a floating exchange rate
- **B** a high marginal propensity to import
- **C** a low marginal propensity to save
- **D** an interest-inelastic demand for money

## **BLANK PAGE**

Permission to reproduce items where third-party owned material protected by copyright is included has been sought and cleared where possible. Every reasonable effort has been made by the publisher (UCLES) to trace copyright holders, but if any items requiring clearance have unwittingly been included, the publisher will be pleased to make amends at the earliest possible opportunity.

To avoid the issue of disclosure of answer-related information to candidates, all copyright acknowledgements are reproduced online in the Cambridge Assessment International Education Copyright Acknowledgements Booklet. This is produced for each series of examinations and is freely available to download at www.cambridgeinternational.org after the live examination series.

Cambridge Assessment International Education is part of the Cambridge Assessment Group. Cambridge Assessment is the brand name of the University of Cambridge Local Examinations Syndicate (UCLES), which itself is a department of the University of Cambridge.